# **DECODABLE MINI-BOOK**

ALL O

Level 1

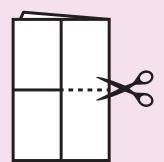
The Wees

e, ea, ee

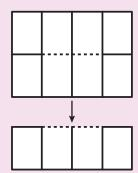
PRINT-FOLD-COLOUR




# CREATE YOUR DECODABLE BOOK



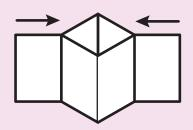
Step 1: Fold all solid lines. Fold in half so shorter ends are together. Cut along dotted line.



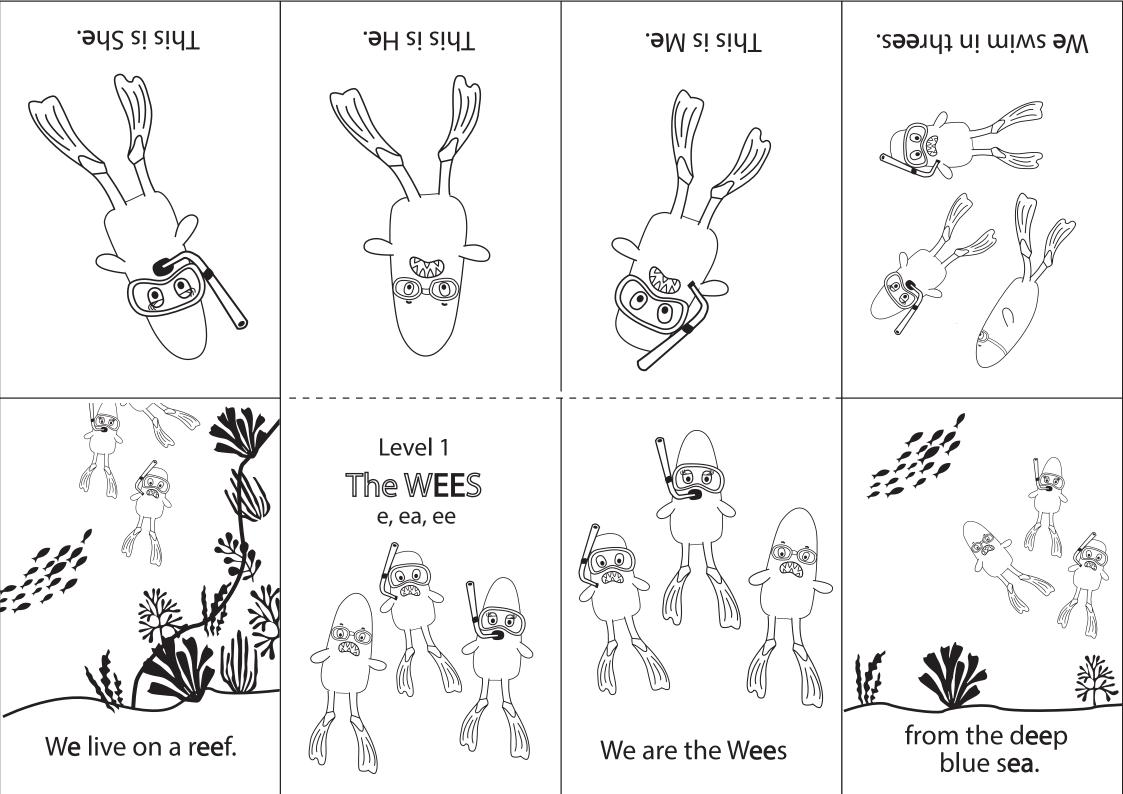
Step 2: Open and fold in half along the long side.



You have your mini book!



Step 3: Push sides in together and fold.



# Task Card

#### **Before Reading:**

- 1. Sound out the letters and long ee vowel in each word.
- 2. Circle the long ee vowel in red.

## **After Reading:**

- 1. What did you like most about the story?
- 2. How many long ee spelling patterns can you find in the story?

## **Spelling Patterns:**

- Me • we
- Wees
- deep
- sea

• She

• He

threes

- reef

### Write the Words Here:

Thank you so much for buying this teaching resource, and I hope that you find it helpful!

If you enjoyed this resource, please consider following me and leaving positive feedback on my social media accounts.

facebook.com/judithbarkerauthor instagram.com/judithbarkerauthor

Check out my website for more resources and to find my latest books.

www.judithbarkerauthor.com

